CHICO TOWN & COUNTRY SHOPPING CENTER 236 W EAST AVE CHICO, CA FOR LEASE

2,520 SF DENITAL OFFICE

ETHAN CONRAD

PROPERTIES INC.

NOW REMODELED

ADJACENT TO THE FUTURE 120,000 SF MEDICAL FACILITY



FOR MORE INFORMATION CONTACT:

Race Merritt DRE: #01700659 race@ethanconradprop.com Ravjeet Basi DRE: #02087094 basi@ethanconradprop.com 916.779.1000

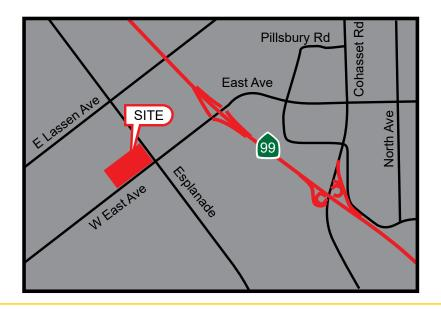
ETHAN CONRAD PROPERTIES, INC 1300 NATIONAL DRIVE, SUITE 100 | SACRAMENTO CA, 95834 | 916.779.1000 www.ethanconradprop.com

PARKING

CHICO TOWN & COUNTRY SHOPPING CENTER | DENTAL 236 W EAST AVE CHICO. CA

FEATURES:

- 2nd generation dental office available
- Excellent exposure and ingress/egress on W East Ave and Esplanade, one of the strongest intersections in Chico
- Anchored by Save Mart, Harbor Freight and Holbrooks furniture store
- Tenants include Autozone, Casa Ramos and Subway
- Abundant parking
- Convenient access to Hwy 99
- Pylon signage available



PROPERTY DETAILS:

Chico Town & Country Shopping Center is the most well positioned shopping center in the North State. The project is situated on the northeast corner of East Ave. & The Esplanade, one of the most active intersection in Butte County. Directly next to the future 120,000 SF Enloe Health facility.

Town & Country has a unique anchor tenant mix, providing a neighborhood shopping environment as well as the larger draw of a regional center.

The neighborhood surrounding Town & Country provides additional traffic generators in the form of major medical buildings, satellite campuses and a who's who of nationally recognized major retailers.

LEASE RATE:

| Suite 236-H: | 2,520 SF | \$4,511.00 (\$1.79 PSF, NNN) |
|------------------------------|----------|------------------------------|
| -2nd Generation Dental Suite | | |

NNN costs are approximately \$0.45 PSF.

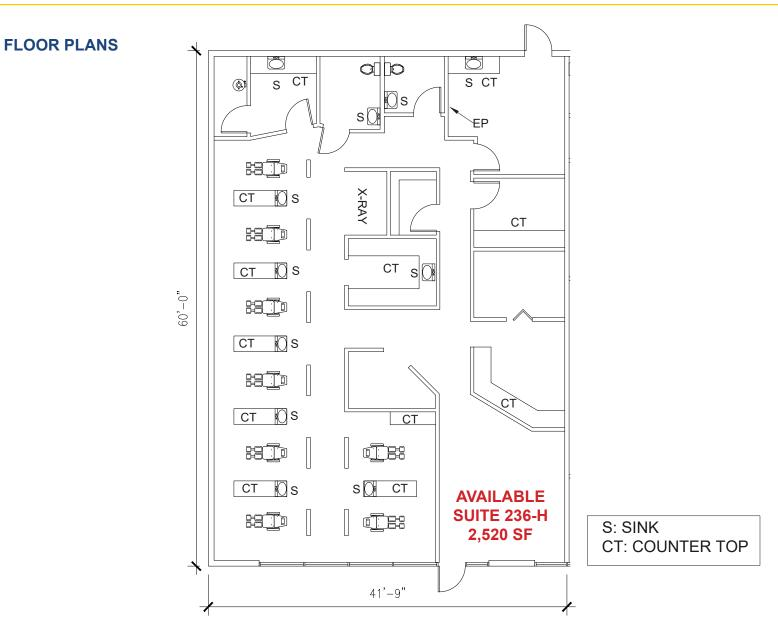
| DEMOGRAPHICS: | 1 Mile | 3 Mile | 5 Mile |
|-------------------------------|----------|----------|----------|
| 2023 Total Population (est): | 15,467 | 85,537 | 114,463 |
| 2023 Average HH Income: | \$98,731 | \$91,908 | \$97,738 |
| Traffic Count @ East Ave & Es | ±35,000 | | |

ETHAN CONRAD PROPERTIES, INC.

PAGE

1300 NATIONAL DRIVE, SUITE 100 | SACRAMENTO CA, 95834 | 916.779.1000 www.ethanconradprop.com

CHICO TOWN & COUNTRY SHOPPING CENTER | DENTAL 236 W EAST AVE CHICO, CA

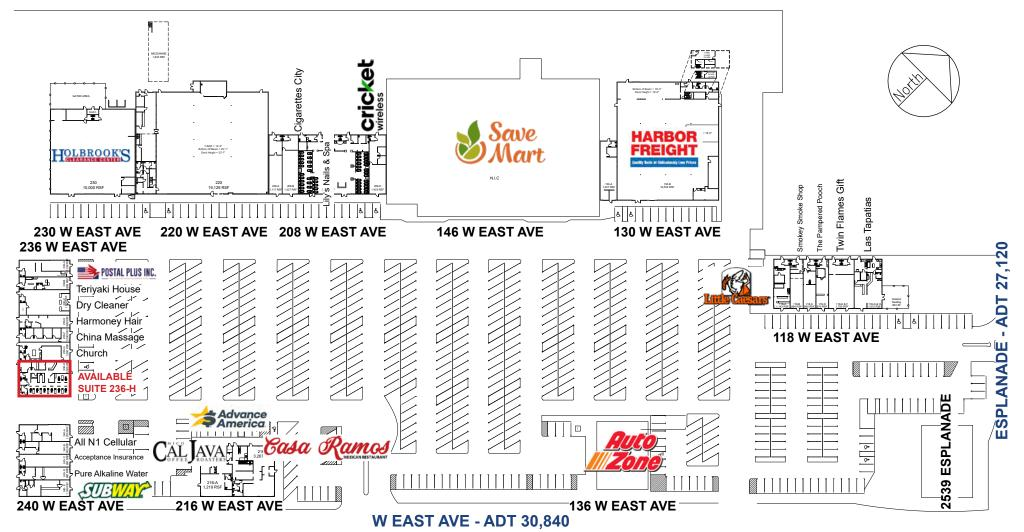


The information contained herein has been obtained from sources we believe to be reliable. However, we cannot guarantee, warrant or represent its accuracy and all information is subject to error, change or withdrawal. An interested party and their advisors should conduct an independent investigation of the property to determine to your satisfaction the suitability of the property for your needs.

3

CHICO TOWN & COUNTRY SHOPPING CENTER | DENTAL 236 W EAST AVE CHICO, CA

SITE PLAN



CHICO TOWN & COUNTRY SHOPPING CENTER | DENTAL 236 W EAST AVE CHICO, CA



ETHAN CONRAD PROPERTIES, INC.

PAGE

1300 NATIONAL DRIVE, SUITE 100 | SACRAMENTO CA, 95834 | 916.779.1000 www.ethanconradprop.com

CHICO TOWN & COUNTRY SHOPPING CENTER | DENTAL 236 W EAST AVE CHICO, CA

ADJACENT TO THE FUTURE 120,000 SF MEDICAL FACILITY







CHICO TOWN & COUNTRY SHOPPING CENTER | DENTAL 236 W EAST AVE CHICO, CA



ETHAN CONRAD PROPERTIES, INC.

1300 NATIONAL DRIVE, SUITE 100 | SACRAMENTO CA, 95834 | 916.779.1000 www.ethanconradprop.com

The information contained herein has been obtained from sources we believe to be reliable. However, we cannot guarantee, warrant or represent its accuracy and all information is subject to error, change or withdrawal. An interested party and their advisors should conduct an independent investigation of the property to determine to your satisfaction the suitability of the property for your needs.

PAGE 7