8145 SIGNAL COURT SACRAMENTO, CA FOR LEASE 1,973 SF - 7,954 SF WAREHOUSE SUITES

ETHAN CONRAD

PROPERTIES



Connor Finch

DRE: #02083873

connor@ethanconradprop.com

Todd Newburn

DRE: #01226238

tnewburn@ethanconradprop.com

916.779.1000

8145

ETHAN CONRAD PROPERTIES, INC

1300 NATIONAL DRIVE, SUITE 100 | SACRAMENTO CA, 95834 | 916.779.1000

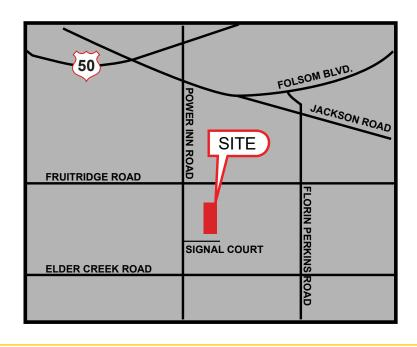
For Lease 4.000 SF ETHAN CONRAD PROPERTY AND 916 779-1000

www.ethanconradprop.com

SACRAMENTO, CA

FEATURES:

- 16' clear height
- 12'x14' roll-up doors
- 200 amps, 120/208v, 3-phase power
- Conveniently located off Power In Rd
- Zoned for automotive uses
- Secured, outdoor parking available



PROPERTY DETAILS:

Well maintained property conveniently located in the South Sacramento industrial submarket. Large, front fenced, paved yard allows for circulation and parking. Building is fully sprinklered.

LEASE RATES:

Suite A: 3,993 SF \$4,352.00 (\$1.09 PSF, NNN) Suite B: 3,961 SF \$4,159.00 (\$1.05 PSF, NNN) Suite E*: 1,973 SF \$2,072.00 (\$1.05 PSF, NNN)

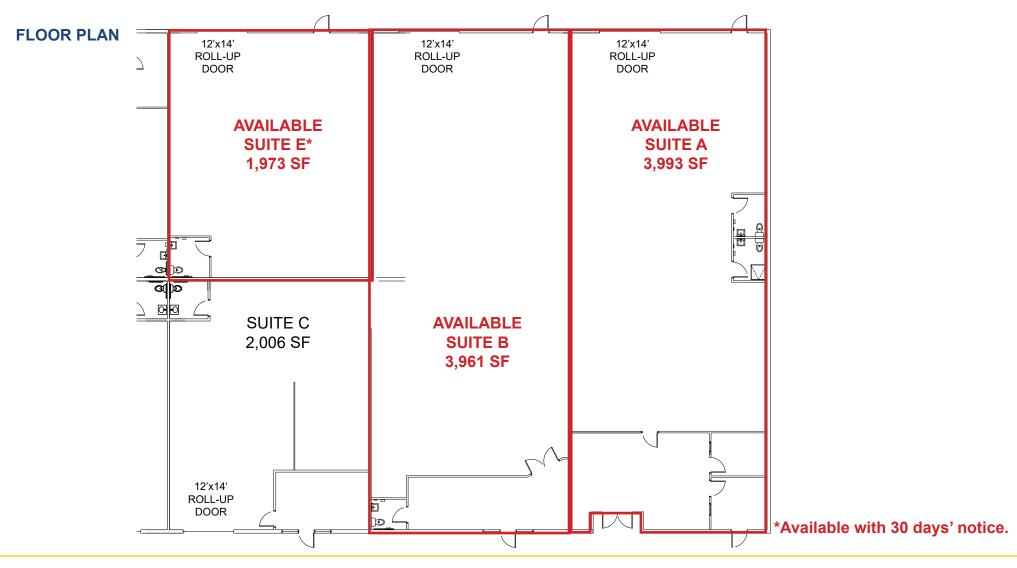
NNN costs are approximately \$0.14 PSF.

ETHAN CONRAD PROPERTIES, INC.

1300 NATIONAL DRIVE, SUITE 100 | SACRAMENTO CA, 95834 | 916.779.1000 www.ethanconradprop.com

^{*}Available with 30 days' notice.

SACRAMENTO, CA

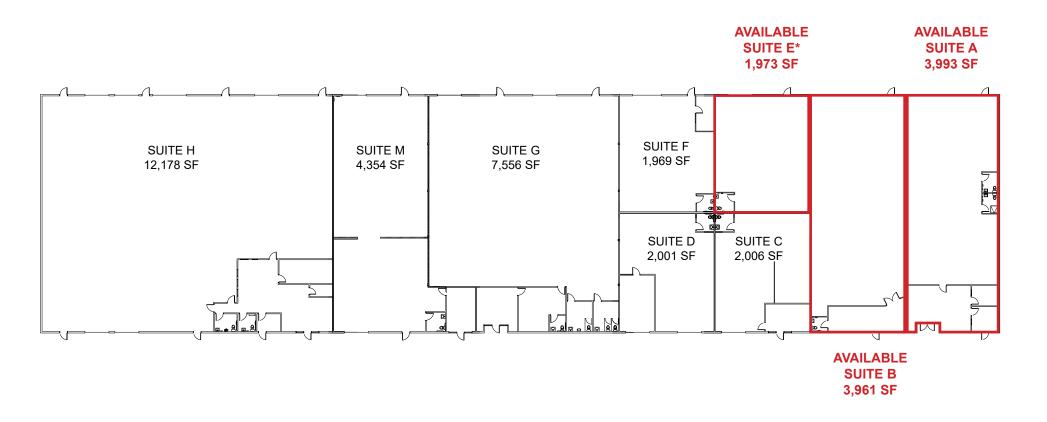


ETHAN CONRAD PROPERTIES, INC.

1300 NATIONAL DRIVE, SUITE 100 | SACRAMENTO CA, 95834 | 916.779.1000 www.ethanconradprop.com

SACRAMENTO, CA

SITE PLAN



*Available with 30 days' notice.

ETHAN CONRAD PROPERTIES, INC.

1300 NATIONAL DRIVE, SUITE 100 | SACRAMENTO CA, 95834 | 916.779.1000 www.ethanconradprop.com