SUNSEIPLAZA 59056015 PACIFIC ST ROCKEN, CA 1,211 SF - 3,633 SF AVAILABLE

ETHAN CONRAD

MAJOR REMODEL COMPLETED

EXCLUSIVELY REPRESENTED BY:

Chase Burke
DRE: #01879336
chase@romecre.com
916-705-8132

Andy Jonsson DRE: #02076108 andy@romecre.com 916-813-8409

REAL ESTATE GROUP

916.779.1000

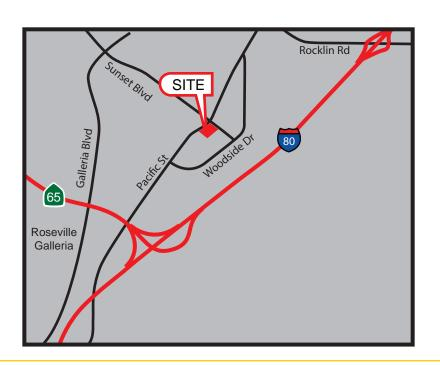
ETHAN CONRAD PROPERTIES, INC.

SUNSET PLAZA 5905-6015 PACIFIC ST

ROCKLIN, CA

FEATURES:

- Located 1/4 of a mile from I-80 and within 2 miles of the Galleria Mall in Roseville
- Excellent visibility on the prominent corner of Pacific St and Sunset Blvd
- Strong traffic counts totaling 41,000 cars per day
- Surrounded by dense residential neighborhoods with outstanding demographics



COMMENTS:

Sunset Plaza is an established neighborhood shopping center located on a prominent corner in Rocklin, CA. This center has excellent visibility and a strong tenant mix including: Roseville Autosports, Carquest Auto Parts, Rocklin Dance Center, 7-Eleven, Jasmine Donuts and Sam's Barbershop.

This center is located in a retail hub with strong daily traffic and other prominent national retailers such as Walmart, Les Schwab, Sherwin Williams and Dutch Bros.

LEASE RATES:

\$1.19 - \$1.49 PSF, NNN

NNN costs are approximately \$0.35 PSF

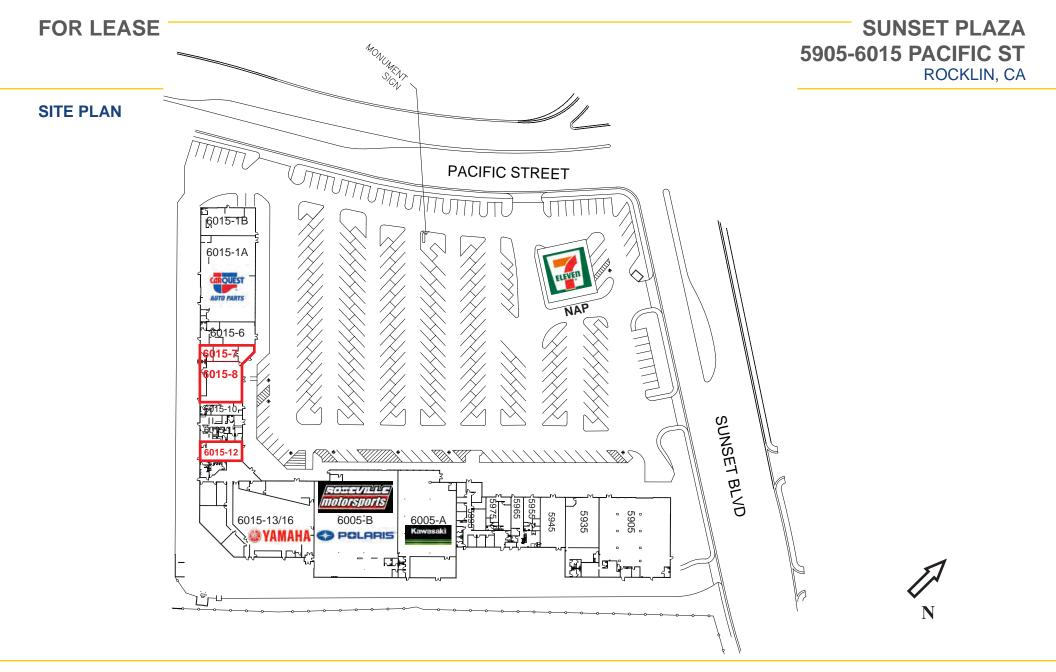
 DEMOGRAPHICS
 1 Mile
 3 Mile
 5 Mile

 2018 Est Population:
 10,922
 86,097
 202,234

 2018 Avg. HH Income:
 \$81,211
 \$111,463
 \$114,816

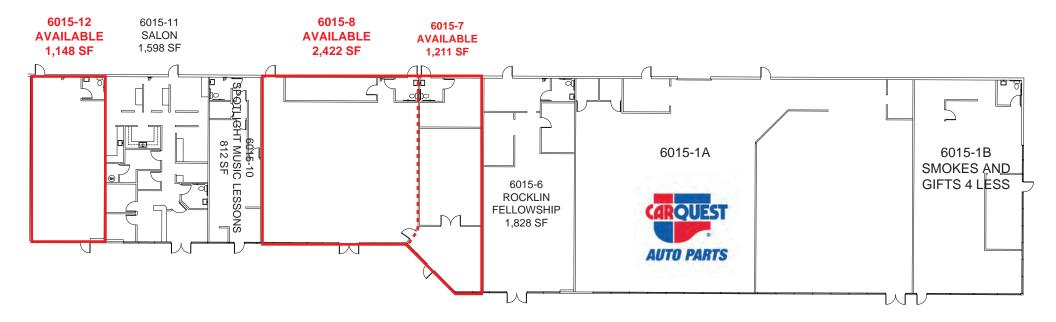
 Daily Traffic Count:
 Pacific St 16,614 & Sunset Blvd 25,808

ETHAN CONRAD PROPERTIES, INC.



ETHAN CONRAD PROPERTIES, INC.

ROCKLIN, CA



SUITE	SUITE SIZE	LEASE RATES	RENT
6015-7	1,211 SF	\$1.49 PSF, NNN	\$1,804.00
6015-8	2,422 SF	\$1.35 PSF, NNN	\$3,270.00
6015-7/8	3,633 SF	\$1.29 PSF, NNN	\$4,687.00
6015-12	1,148 SF	\$1.49 PSF, NNN	\$1,711.00
NNN costs are approximately \$0.35 PSF.			

ETHAN CONRAD PROPERTIES, INC.

SUNSET PLAZA 5905-6015 PACIFIC ST

ROCKLIN, CA









ETHAN CONRAD PROPERTIES, INC.

SUNSET PLAZA 5905-6015 PACIFIC ST

ROCKLIN, CA



ETHAN CONRAD PROPERTIES, INC.